



Direction

Direct Staff to return with legislation as part of the 2023-2024 Mid-Biennial adjustments to support expenditures consistent with the annual budget and strategic plan as recommended by the BRTPA Advisory Board.



Holi Festival Photo Credit: City of Redmond



Agenda

- 1. Background
- 2. TPA Collection and Remittance of Fee
- 3. Allowable Use of Revenues
- 4. Overview of Annual Budget and Work Plan




Photo credit: Bellevue Arts Museum



BRTPA Overview

- BRTPA was approved by Bellevue City Council earlier this year.
- A way to generate revenues for tourism promotion.
- Increased economic benefits for community



Photo Credit: City of Redmond



BRTPA Advisory Board

Bellevue

- Caroline Dermarkarian (Chair)
 Seattle Bellevue Marriott
- Wade Hashimoto (vice chair)
 W Hotel
- Rocky Rosenbach
 Downtown Courtyard Marriott
- David Nadelman Hyatt Regency

Redmond

- Melody Lanthorn
 Seattle Marriott
- Kim Saunderson
 Residence Inn Seattle, East
 Redmond
- Cassandra Lieberman Archer Hotel
- Final Redmond seat pending appointment



Background

- BRTPA Advisory Board has recommended a budget and work plan for 2023-24.
- Once approved, contracting for administration will begin.



Cinco de Mayo Celebration Photo credit: City of Redmond

Collection and Remittance of TPA Lodging Charges



- Revenues are maintained separately from general fund
- Lodging charges collected within each city zone will be used for that zone.




Photo credit: COB

Overview of Annual Budget and Work Plan

BELLIE NUE / NO

- Workplans for both zones structured similarly.
- Each zone's budget reflects its needs and priorities.
- Budgets approved by Advisory Board.
- Budget and Work Plan then approved by council



Marymoor Park Photo Credit: COB

Allowable Use of Revenues/Work Plan



Funds must be used for tourism promotion.

Some examples:

- Marketing & Communications
- Public Relations
- Visitor experience



Bellhop Photo Credit: COB



Allowable Use of Revenues/Work Plan

Continued

- Research
- Festivals & events
- Destination Sales



Photo Credit: NW Chocolate Festival



Photo Credit: City of Redmond



Overall Goals

OVERNIGHT VISITORS

2022 2025



2.4M VISITORS 1.8M VISITORS

CITYWIDE HOTEL OCCUPANCY

2022 2025



60% OCCUPANCY 72% OCCUPANCY

WEEKEND HOTEL OCCUPANCY

2025 2022 57% OCCUPANCY 66% OCCUPANCY


ECONOMIC IMPACT

2022 2025 **\$1.44B IMPACT \$1.85B IMPACT**

Marketing & Communication Goals



PUBLIC RELATIONS GOALS



© PROJECTED TPA IMPACT SUMMARY

- Create 25.2M new impressions
- Create 226K Clicks
- Improve CPC by \$1.81
- Create 5m more social media impressions 96K engagements, 28K clicks
- Generate \$750K in earned media coverage



Overview of Annual Budget

	Bellevue Zone 16-month total	Redmond Zone 16-month total
Projected Collections after admin fees	\$3,726,160	\$1,106,807
Marketing and Communication	\$1,043,923	\$0
Destination Sales	\$925,727	\$22,450
Tourism Development	\$921,000	\$68,340
Festivals and Events	\$305,110	\$0
Admin and Research	\$134,000	\$341,868
Contingency (10%)	\$396,400	\$117,746
Reserves	\$0	\$556,403
Total	\$3,726,160	\$1,106,807





Advisory Board regular meetings. Create Workplan and budget

Regular reports to Advisory Board from Visit Bellevue and One Redmond

Annual budget and workplan approved by Bellevue City Council

Annual written report of workplan and budget to City of Redmond.



Direction

Direct Staff to return with legislation as part of the 2023-2024 Mid-Biennial adjustments to support expenditures consistent with the annual budget and strategic plan as recommended by the BRTPA Advisory Board.



Holi Festival Photo Credit: City of Redmond

