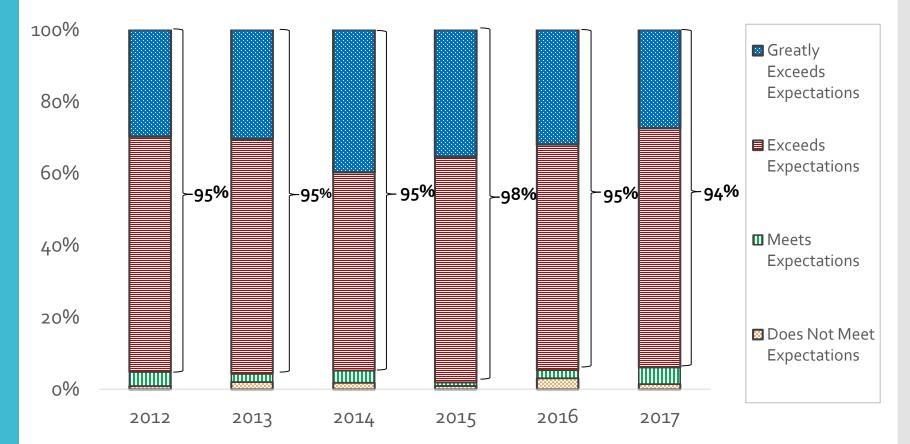
Overall Quality of Life in Bellevue

(n=511)

Margin of error: +/- 4.3% at a 95% confidence interval

How would you rate the overall quality of life in the city of Bellevue?

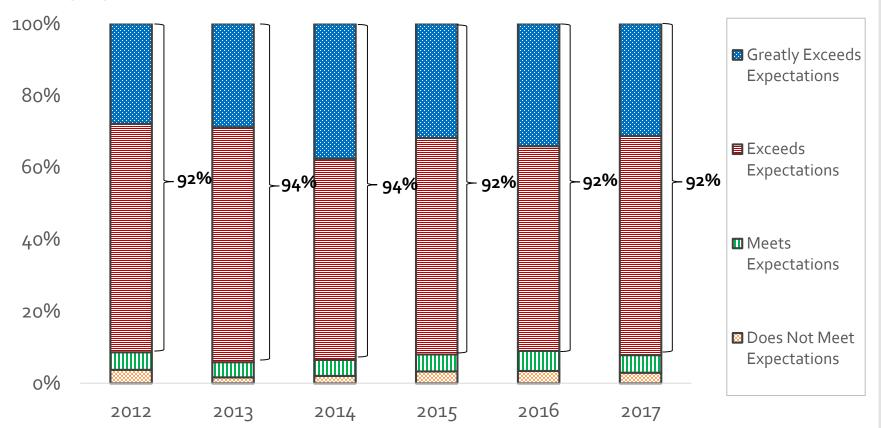


- 94% of residents believe the overall quality of live in Bellevue "exceeds" or "greatly exceeds" their expectations.
- This result has remained relatively steady for several years.

Overall Quality of City Services

Margin of error: +/- 4.3% at a 95% confidence interval

How would you rate the overall quality of services provided by the City of Bellevue?

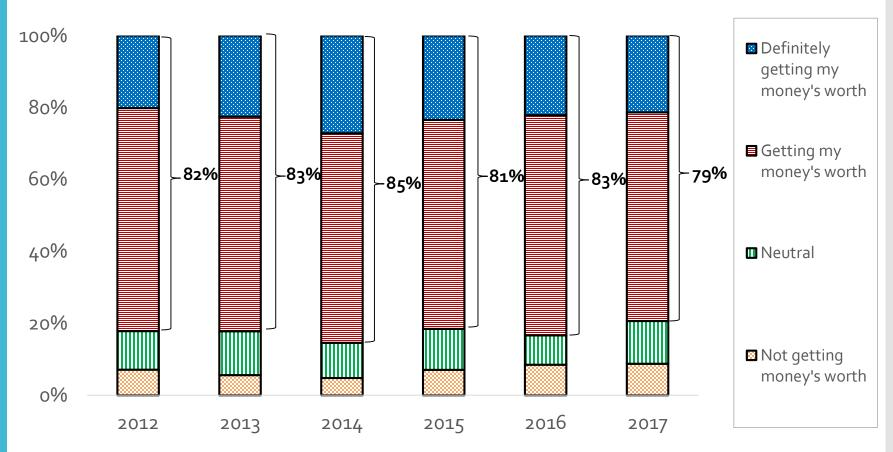


- 92% of residents believe the overall quality of city services "exceeds" or "greatly exceeds" their expectations.
- The same result as 2016 and 2015, and similar to previous years.

Value of Services for Tax Dollar Paid

Margin of error: +/- 4.3% at a 95% confidence interval

Do you feel you are getting your money's worth for your city tax dollar?



- 79% of residents believe they get their money's worth for their city tax dollar.
- With the exception of 2014, this result has remained relatively consistent since 2012.

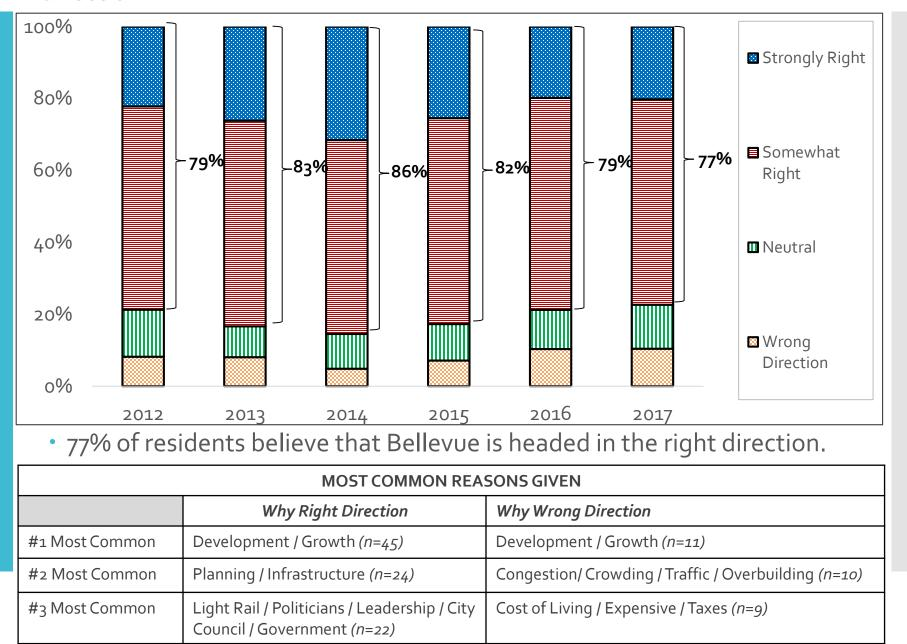
Attachment A - 2017 Annual Resident Performance Survey Data

Overall, would you say that Bellevue is headed in the right or wrong direction?

Direction City is Headed

(n=511)

Margin of error: +/- 4.3% at a 95% confidence interval

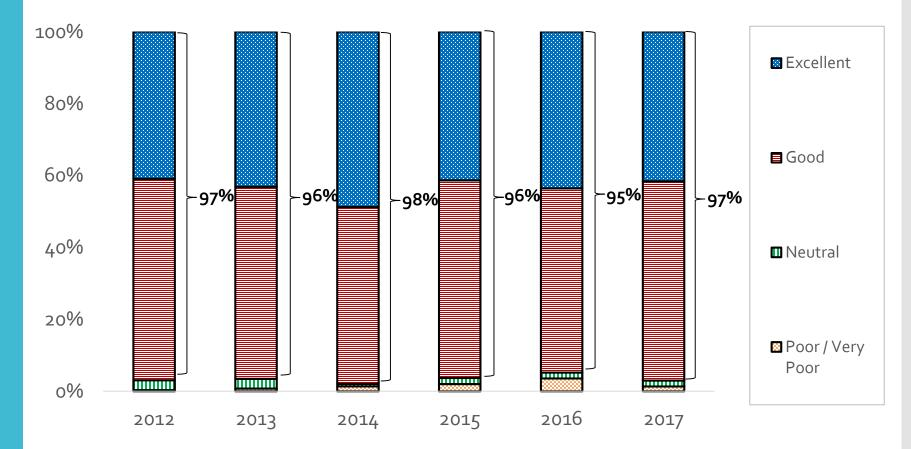


4

Bellevue as a Place to Live

Margin of error: +/- 4.3% at a 95% confidence interval

Overall, how would you describe the city of Bellevue as a place to live?

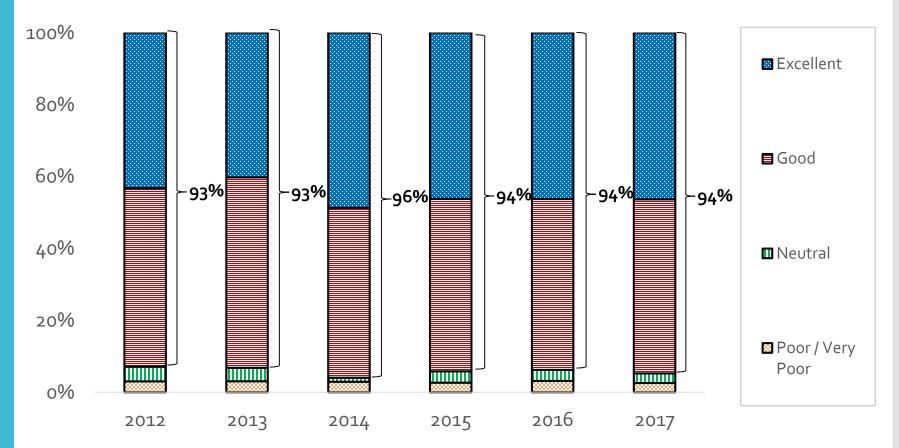


- 97% of residents say that Bellevue is a good or excellent place to live.
- This result is similar to previous years.

Neighborhoods as Places to Live

Margin of error: +/- 4.3% at a 95% confidence interval

Overall, how would you describe your neighborhood as a place to live?



- 94% of residents say that their neighborhood is a good or excellent place to live.
- This result is similar to previous years.