Bellevue Vision Zero Action Plan




Bellevue Transportation Commission

November 14, 2019

Franz Loewenherz

Principal Transportation Planner City of Bellevue


Project Context



The Vision Zero Action Plan is a citywide, transportation safety initiative that leverages safe systems strategies and actions to advance the goal of eliminating traffic fatalities and serious injuries in Bellevue by 2030.



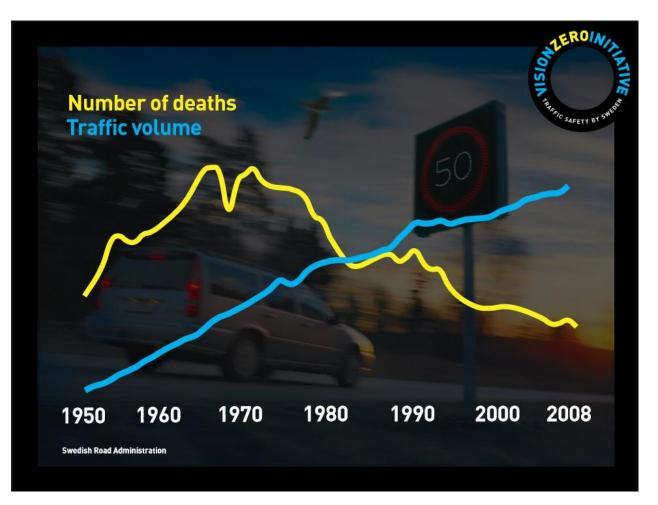
Vision Zero Overview



- Why Vision Zero?
- Road to Zero, Target Zero, and Vision Zero
- Bellevue City Council Policy Direction
- Vision Zero Action Plan
- Collision Data
- Outreach Efforts (External + Internal)



Road to Zero, Target Zero, & Vision Zero



A traffic safety strategy to eliminate traffic fatalities and severe injuries, while increasing safe, healthy, equitable mobility.

- Recognizes traffic fatality and injuries are the results of crashes and are preventable
- Sets timeline to aggressively eliminate both
- Focused on strategic and measurable goals, and driven by data
- Takes a multidisciplinary approach



Why do we need Vision Zero?



Why do we need Vision Zero?



Bellevue, WA Police 🤣 @BvuePD

Follow

UPDATE: The 72-year-old Bellevue man involved in the collision with a car on SE 8th St. at 145th Ave SE yesterday evening has passed away. The crash is still under investigation.

12:00 PM - 23 Sep 2019

Replying to @BvuePD



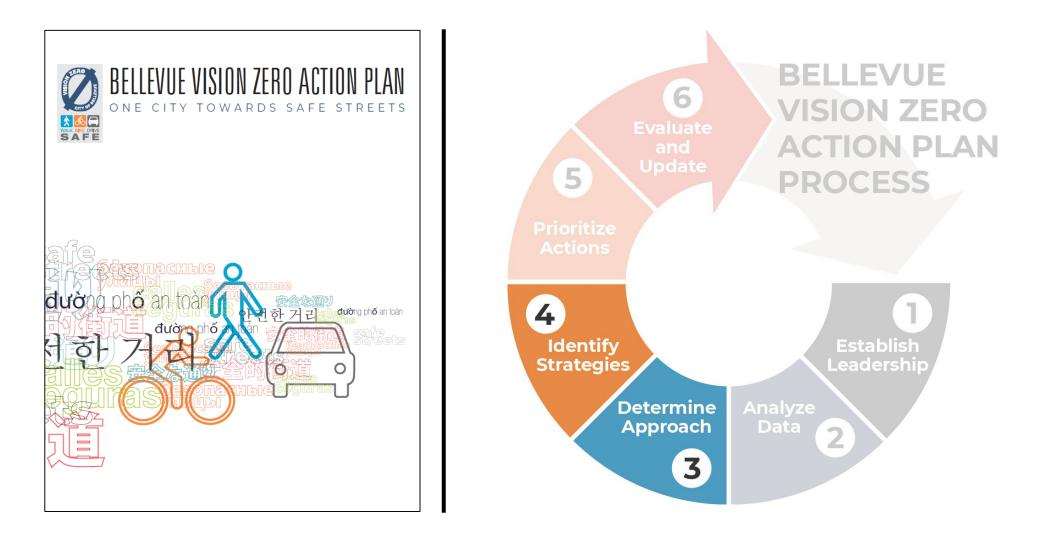
Atlántida Rodríguez @Atlntida7 · Sep 23

My grandpa didn't deserve to go like this 💔 the amo y nos vemos a ver pronto que en paz descanse





Bellevue Vision Zero Action Plan





WHEREAS, the worldwide Vision Zero movement is founded on the belief that death and injury on city streets is unacceptable and preventable

 The City of Bellevue endorses Vision Zero as part of a comprehensive effort to strive to achieve zero traffic deaths and serious injuries on Bellevue streets by 2030.



Bellevue Ordinance No. 6334

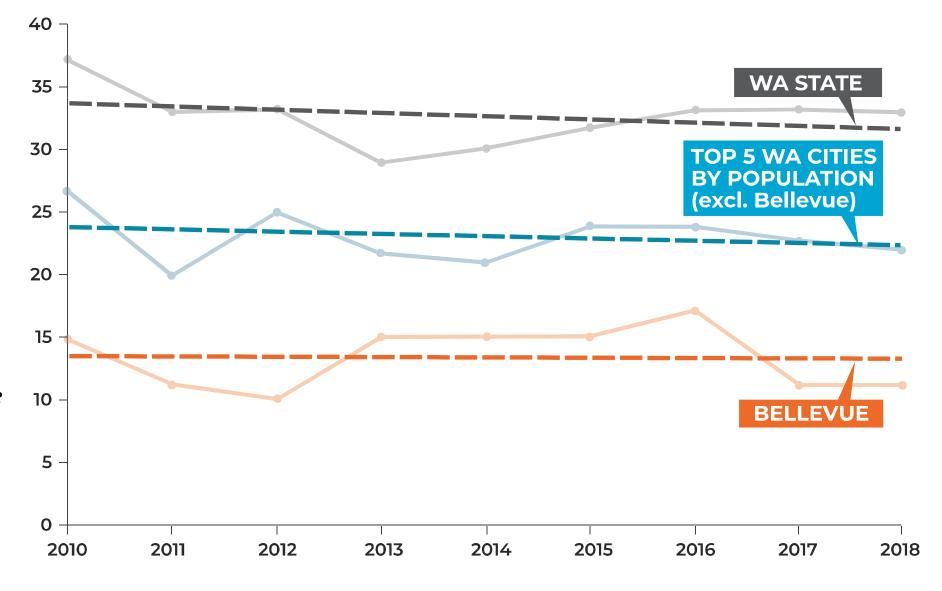
- Prepare and implement a Vision Zero Action Plan that incorporates the 6 Es and includes a clear purpose, outcomes, community involvement, action items and performance measures
- Update Vision Zero strategies periodically
- Provide Vision Zero status reports that aggregate and analyze data, document efforts, and communicate progress to the City Council and to the community



Fatal and Serious-Injury Collisions per 100,000 population

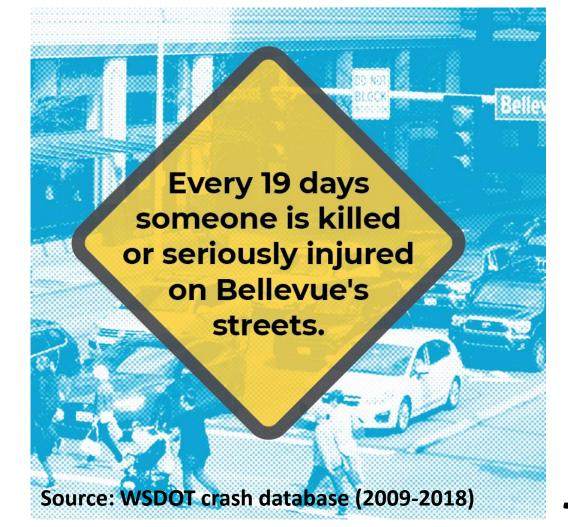


WSDOT collision data base (2010-2018) for City of Bellevue street system only (freeways and their associated fatalities and serious injuries are not represented).





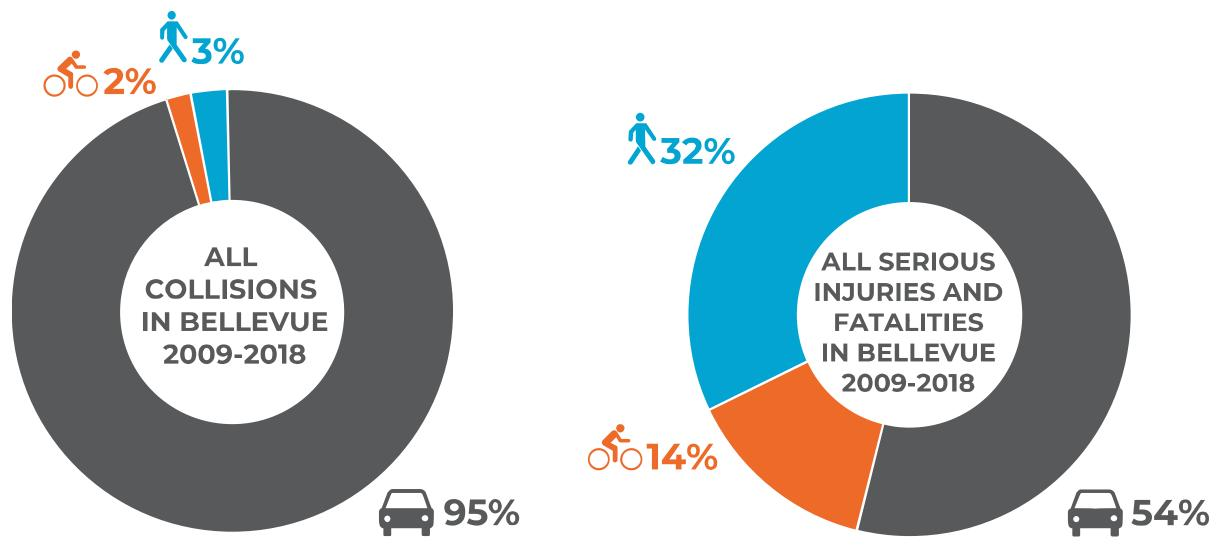
Why do we need Vision Zero?



In 2018, there were 1,518 police reported collisions in Bellevue, resulting in 450 injuries. Of these 450 injuries, 19 were serious injuries and one (1) was a fatality.

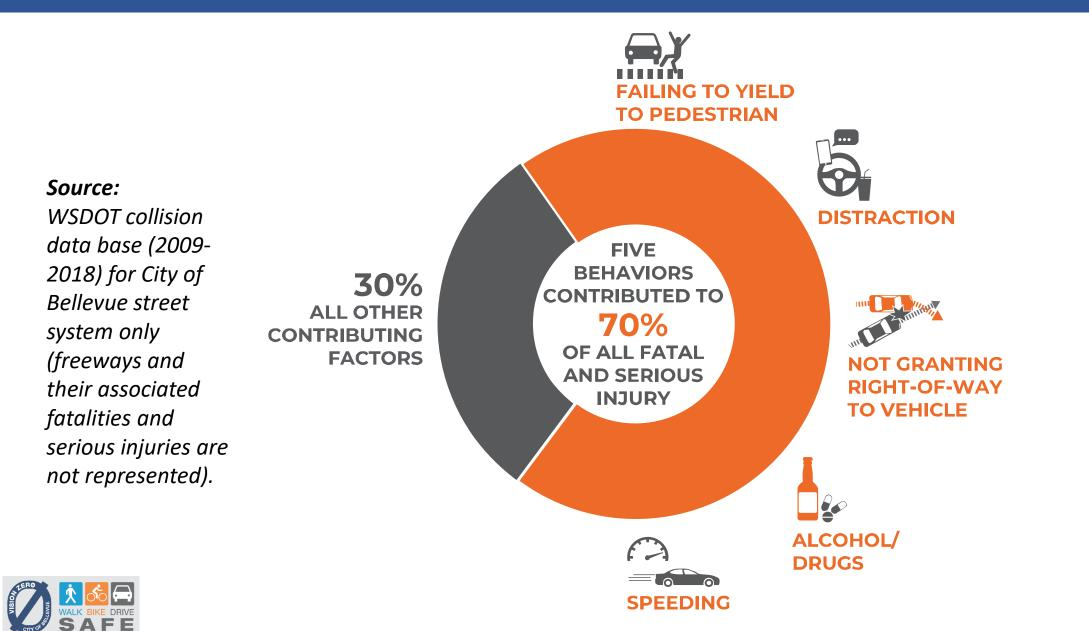


Road Users

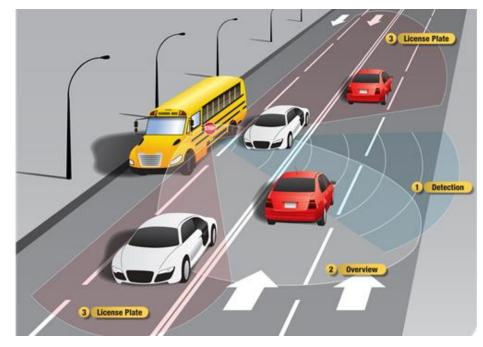




High Risk Behaviors



Failing to Yield



Note: Violation would go to the white cars, not the red ones.

Bellevue School District – 1,474 Tickets (\$419) From January – September 2019

Approximately ¼ (roughly about 35 buses) of BSD buses have the stop paddle cameras on them. BSD plans to add 10 more by the end of March, with a goal of 100% by the beginning of the 2020 school year.



Failing to Yield





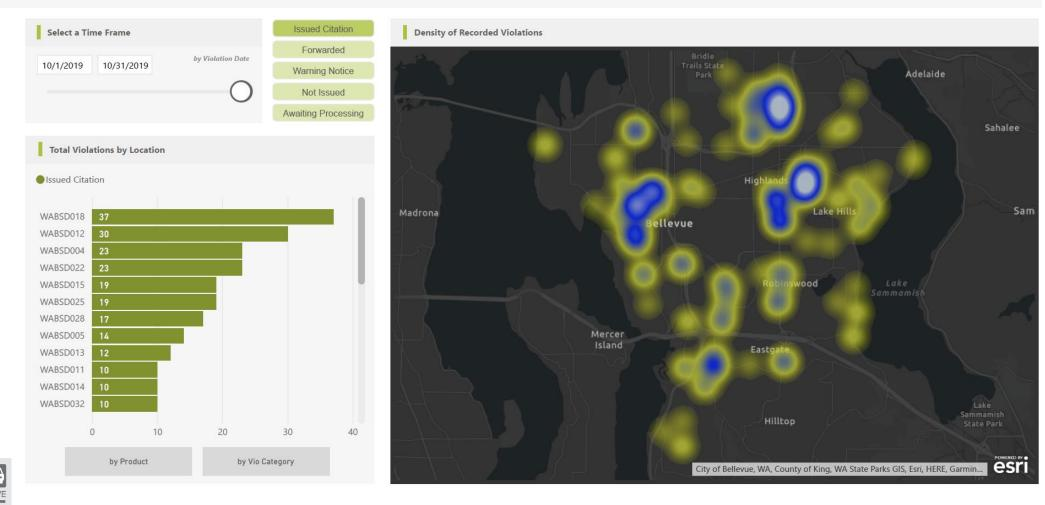


Failing to Yield

VIOLATION LOCATIONS

BELLEVUE PUBLIC SCHOOLS, WA

Select a Location :	All	\sim
Select a Product :	All	\sim

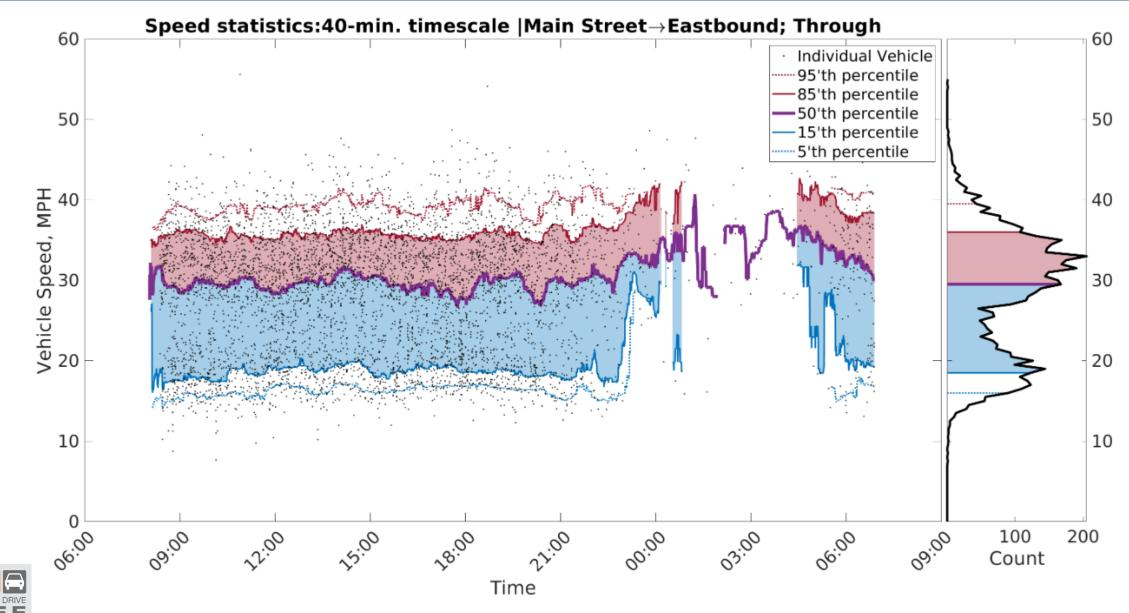


Speeding

108th Ave / Main St Safety Study 08/26/19			Near-misses	Ped Off Xwalk	Ped Xing On Red	RL Running	Speeding	Int. Blocking
Speeding Trajectories								B 7
✓ Schematic								
	r.			Detailed Data & Vi	deo			
	D ID	Event Type	User 1 Motion		Speed (mph)	Time		
	🔲 0	Veh	Main Street W - Thro	ough	55	11:54 AM		
이 비행하게 되었는 것 같은 것을 많은 것을 하는 것을 수가 있다.	1	Veh	Main Street E - Thro	ugh	54	7:04 PM		
	2	Veh	Main Street W - Thro	ough	53	7:41 PM		
The state of the s	3	Veh	Main Street W - Thro	bugh	48	6:34 PM		
	4	Veh	Main Street W - Thro	ough	48	12:48 AM		
	5	Veh	Main Street W - Thro	ough	47	10:42 AM		
	6	Veh	Main Street E - Thro	ugh	47	7:03 AM		
	7	Veh	Main Street W - Thro	bugh	47	2:15 AM		
	.8	Veh	Main Street W - Thro	ough	47	3:04 PM		
The second s	9	Veh	Main Street W - Thro	ough	47	1:21 AM		
	10	Veh	Main Street W - Thro	ough	47	6:49 PM		
	11	Veh	Main Street W - Thro	ough	46	7:04 PM		
	12	Veh	Main Street E - Thro	ugh	46	2:56 PM		
and the second se	13	Veh	Main Street W - Thro	ough	46	3:10 PM		
	14	Veh	Main Street E - Thro	ugh	46	11:13 PM		
	15	Veh	Main Street W - Thro	ough	46	6:34 PM		
	16	Veh	Main Street E - Thro	ugh	46	8:15 PM		
	17	Veh	Main Street W - Thro	ough	46	3:19 PM		D
	18	Veh	Main Street W - Thro	bugh	46	8:23 PM		
	19	Veh	Main Street W - Thro	ough	46	7:22 PM		
	20	Veh	Main Street W - Thro	ough	46	12:14 PM		Q
	21	Veh	Main Street W - Thro	ough	46	12:23 AM		. .



Speeding



Distraction

seattle

https://www.seattlepi.com/local/transportation/article/18-000-drivers-Washington-State-Patrol-distracted-13272761.php

18,000 drivers: Washington State Patrol nabs more distracted drivers through Sept. than all of 2017

By Zosha Millman, SeattlePI Published 12:28 pm PDT, Monday, October 1, 2018

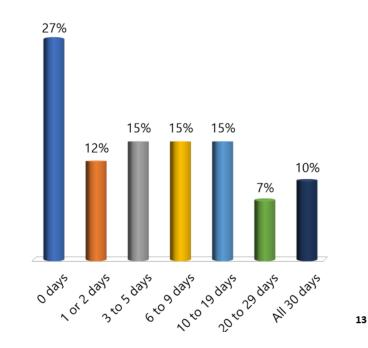




During the past 30 days, on how many days did you ride in a car or other vehicle driven by someone who was texting or emailing?

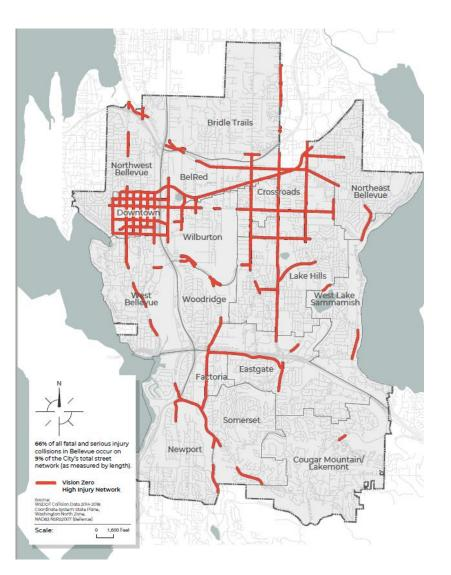
- A. 0 days
- B. 1 or 2 days
- C. 3 to 5 days
- D. 6 to 9 days
- E. 10 to 19 days
- F. 20 to 29 days
- G. All 30 days

Results from Youthlink Outreach, 110718 https://bellevuewa.gov/sites/default/files/ media/pdf_document/vision-zero-actionplan-youthlink-outreach-110718.pdf





High Injury Network



66% of all fatal & serious-injury collisions in Bellevue occur on just 9% of streets.



Outreach Efforts | Stakeholder Meetings (Agency Partners)

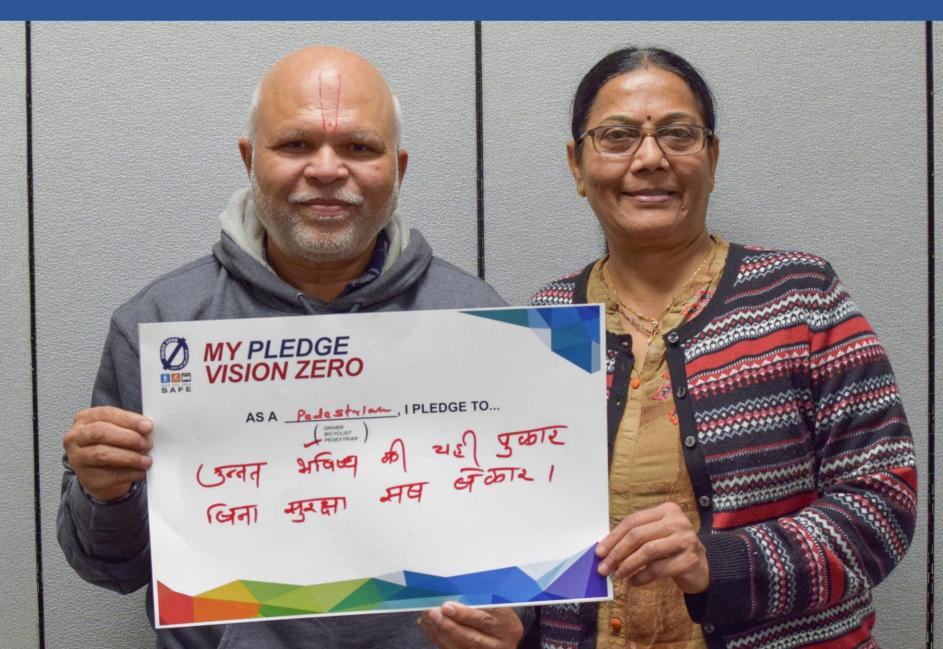




Target Zero/Vision Zero coordination meeting between City of Bellevue, Washington State Department of Transportation, Washington Traffic Safety Commission, and Transportation Improvement Board staff (Olympia, 12/17/2018).



Outreach Efforts | Stakeholder Meetings (Community)





Outreach Efforts | Online Questionnaires (Community + Staff)

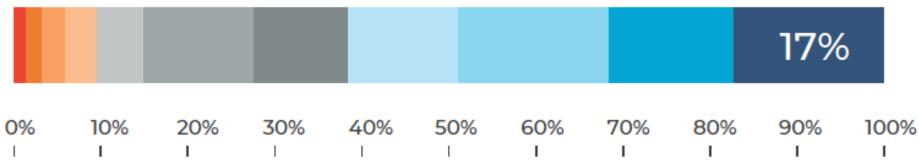
THE CITY OF BELLEVUE PROVIDES A SAFE TRANSPORTATION SYSTEM FOR ALL USERS

STRONGLY DISAGREE 0 1 2 3 4 5 6 7 8 9 10 STRONGLY AGREE

Community Questionnaire (N=1509)

	10%
--	-----

Staff Questionnaire (N=221)





Outreach Efforts | Online Questionnaires (Community + Staff)

STREETS SHOULD BE DESIGNED TO BE SAFE FOR PEOPLE OF ALL AGES AND ABILITIES

STRONGLY DISAGREE ●0 ●1 ●2 ●3 ●4 ●5 ●6 ●7 ●8 ●9 ●10 **STRONGLY AGREE**


Community Questionnaire (N=1517)

74%

Staff Questionnaire (N=232)

			62%						
0%	20% I						90% I	100% I	





- A forum to share ideas and consider creative solutions to achieve Vision Zero.
- Leverage best practices that are successful elsewhere and applicable to Bellevue.
- Provide substance to the development of Bellevue's Action Plan.





Roger Millar, WSDOT

Vijitha Chekuri, MSFT

Darrin Grondel, WTSC

Beth Ebel, HIPRC

Peter Eun, FHWA



Young drivers account for 25% of drivers involved in fatal and serious injury collisions in Bellevue.

Source: WSDOT crash records database (2006-2017)




DECA

City of Bellevue





Vision Zero Overview



Any questions?

