

2019 Action Plan

<u>Program Mission Statement</u>: To build a foundation for broad-based community prosperity by supporting innovation and growth among artists, entrepreneurs, and businesses.

Office Development: Provide economic development leadership and support to the City of Bellevue and the region to promote broad-based economic growth based on city-wide and regional collaboration, data supported strategies, and a focus on Bellevue's target industries and sectors.

Project Description		Timeline	Status
Social Media	Develop and implement social media marketing to support on-going programming.	On-going	
Newsletter	Continue the monthly newsletter to drive interest in Bellevue's businesses and creative industries.	Ongoing	

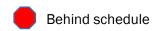
Invest in Bellevue

Attract companies and investment into Bellevue that supports job creation and economic opportunity in our target industry clusters.

Project	Project Description		Status
Regional Trade and Economic Development	Support and provide leadership in Greater Seattle Partners' work to attract international and domestic business and investment to the region, particularly to Bellevue's growth corridors and transit hubs. Support is provided through a performance-based contract that incentivizes the opening of new offices.	Ongoing	
Trade & Investment Missions (Innovation Triangle)	 DICE (Feb.) GDC (March) Space Foundation Symposium (April) International Council of Shopping Centers (May) SelectUSA (June) 	Feb Jun. 2019	✓
FDI Soft Landing Program (Innovation Triangle)	Work with GSP to build platform for international companies to enter the U.S./Bellevue market for business development purposes. The program will include concierge services focused on establishing the business in Bellevue.	Jan Dec. 2019	











2019 Recruitment Performance Metrics	2019					
	Goal	Actual	Q1	Q2	Q3	Q4
Number of new company leads	15	51	1	24	4	22
Number of new company prospects	10	11	0	10	1	0
Number of companies that open their first office in	4	2	1	1	0	0
Bellevue (target & non-target industries)						
Number of jobs created in Bellevue (target & non-	200	155	150	5	0	0
target industries)						
Foreign Direct Investment (FDI) prospects	10	8	0	7	1	0
FDI locations (expansions and	2	1	0	1	0	0
mergers/acquisitions: target & non-target sectors)						
FDI job creation (target & non-target sectors)	50	5	0	5	0	0
Number of trade & investment missions	2	3	0	1	0	2

Grow in Bellevue

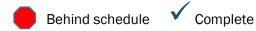
Build supportive relationships with existing businesses and provide technical assistance that facilitates their continued presence and growth in Bellevue.

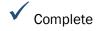
2019 Major Programs					
Project	Description	Timeline	Status		
Business Engagement	Support existing businesses with technical assistance and business development services.	Ongoing			
Access Bellevue	In partnership with Sound Transit, the City will provide outreach and support to local businesses impacted by light rail construction.	Ongoing			

2019 BRE Performance Metrics	2019					
	Goal	Actual	Q1	Q2	Q3	Q4
Number of company visits	5	28	2	14	2	10
Number of major employer visits	5	7	0	2	3	2
Number of focus groups	4	5	1	0	0	4
Number of visits with SWMBE-owned firms	5	10	3	2	0	5
Number of visits with creative businesses	5	5	1	2	1	2
Number of technical assistance cases resolved	15	12	4	8	0	0
Number of companies retained/expanded	2	3	2	0	1	1
Number of jobs created and retained	50	3,500	1,000	0	1,000	1500











Made in Bellevue

Establish and support an entrepreneurial and creative ecosystem in Bellevue with educational and training programs.

2019 Major Programs					
Project	Description	Timeline	Status		
Startup 425 Foundations Series	The signature program to provide potential business owners with a series of learning modules to help them move from conceptual idea to business plan.	Ongoing			
Startup 425 Global Passport	The program provides education opportunities to help small firms diversify revenue by growing sales in non-U.S. markets.	On Hold	On Hold		
SBDC Advisor	In partnership with OneRedmond, continue funding the Small Business Development Center Advisor to support entrepreneurship in Bellevue.	Ongoing			
Startup 425 Strategic Plan	Develop a long-term strategic plan for the program that focuses on sustainability and desired outcomes.	Jan Dec. 2019			

2019 Small Business Performance Metrics	2019					
	Goal	Actual	Q1	Q2	Q3	Q4
Number of new business receiving assistance from SBDC	16	39	0	5	21	13
Number of businesses in Global Passport programs	On Hold	-	-	-	1	-
Number of registrants in Foundations series (Bellevue-only)	180	369	75	223	N/A	71
Number of registrants in Foundations series (all locations)	800	1284	261	695	N/A	328
Percentage of Foundations registrants that identify as persons of color	50%	50%	48%	51%	N/A	51%
Percentage of Foundations registrants that identify as female	50%	66%	68%	54%	N/A	68%





