




Information


Tonight's Study Session will provide Council with a progress update of the 2020 environmental key performance indicators, along with an update on progress implementing the Sustainable Bellevue Environmental Stewardship Plan.






Agenda

- 1. 2020 Communitywide Environmental Performance
- 2. 2020 Municipal Operations Environmental Performance
- 3. Q2 Accomplishments
- 4. What's Next





- Quarterly updates on plan implementation progress
- Annual updates on key performance indicators
 - GHG emissions
 - Energy use
 - Waste / recycling
 - Mobility and Land Use
 - Natural systems

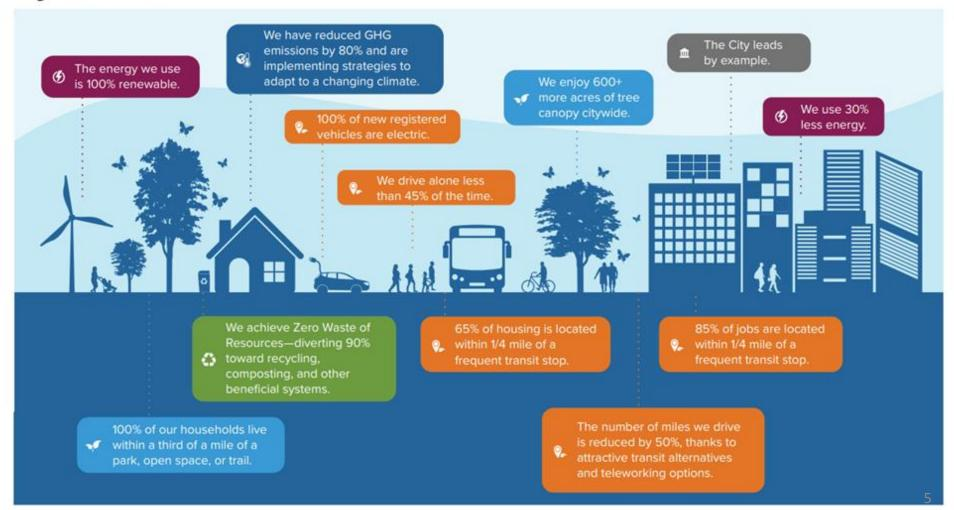


www.Bellevuewa.gov/environment



Goals and Targets

By 2050...



Community Indicators



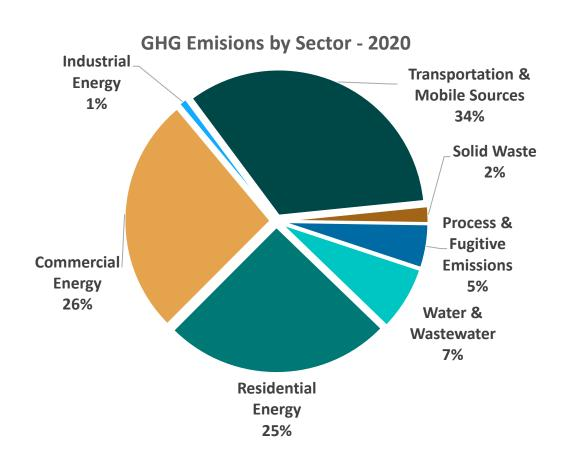
Progress 2011-2020		Progress 2019-2020		2030 Target
	26% reduction in community GHG Emissions.	1	19%	50%
Q	3% registered electric vehicles	≣	3%	25%
	39% reduction in per capita passenger car VMT	V	31%	20%
(5)	10% reduction in energy use	\	14%	15%
	45% recycling rate (includes compost & recycling)	1	45%	50%
2020	73% of residents living within 1/3 mile of a park, open space, and/or trail	Ξ	73% 2020	80%
2020	73% of residents living within 1/3 mile of a park, open space, and/or trail	80%		
	TBD Stream Health (metric TBD)	TBD		



Communitywide

Greenhouse Gas Emissions

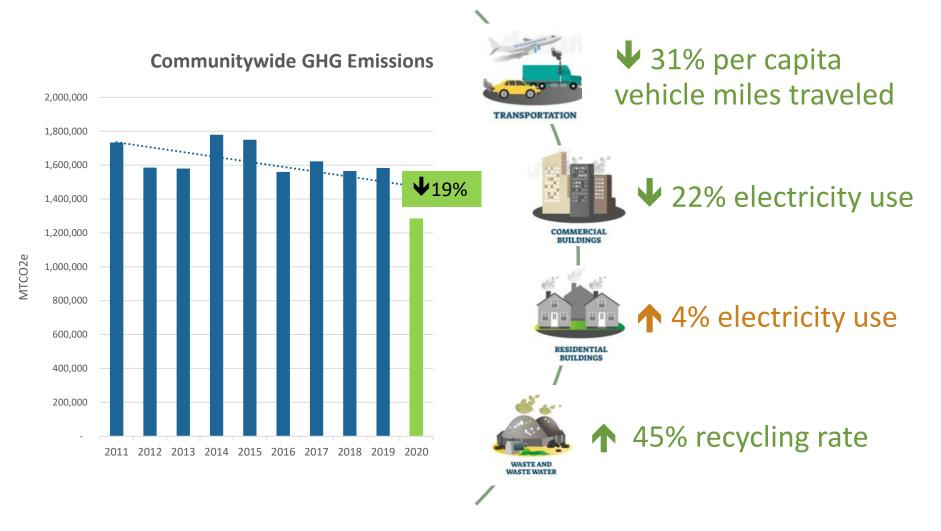
Building energy use and Transportation account for 86% of Bellevue's GHG emissions





Impact of COVID-19

Community environmental indicators





Municipal Operations Indicators

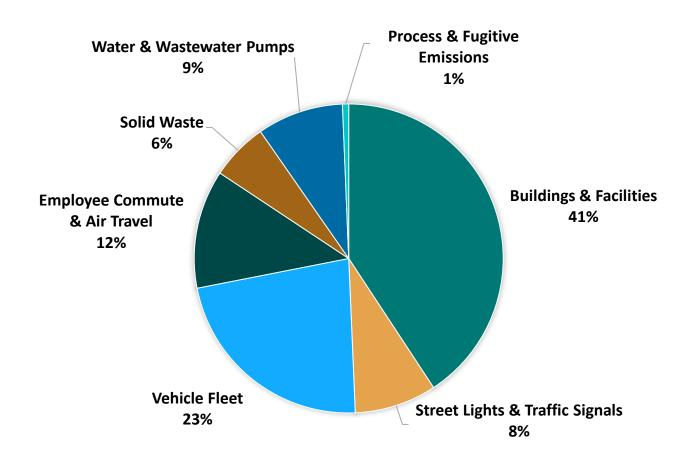
	Progress 2011 - 2020		Progress 2019 - 2020		2030 Target
		28% reduction in municipal GHG emissions	\downarrow	20%	50%
Q		18% fossil fuel reduction from fleet vehicles	\	40%	15%
(5)		25% reduction in building energy use	\	6%	25%
4		70% recycling rate (includes compost & recycling)	\	60%	80%
V		18% increase in indoor & outdoor water	1	9%	5%
			,-		
		18% increase in indoor & outdoor water	5%		
		TBD % of forest in healthy condition	TBD		9



Municipal Operations

Greenhouse Gas Emissions

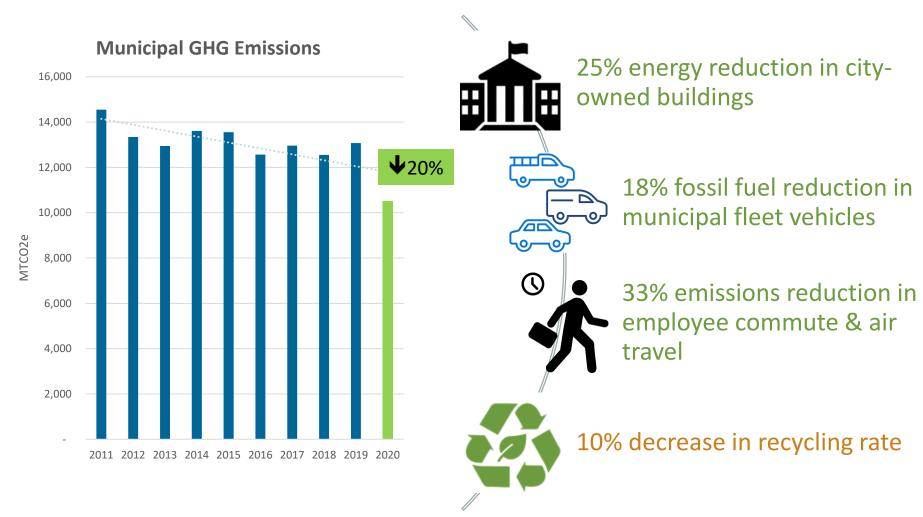
Buildings, Fleet, and Employee Commute account for 76% of municipal operations GHG emissions





Impact of COVID-19

Municipal Operations environmental indicators





2021 Workplan

Action Highlights



Climate vulnerability assessment



Mobility Implementation
Plan
Wilburton, BelRed



Clean Buildings Act Support
Home energy retrofit program



Multi-family recycling outreach



Green Fleet Strategy
City Facility Energy Efficiency



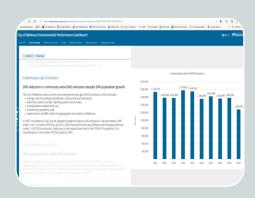
Tree planting and Tree Giveaway program



Q2 Accomplishments







Community Engagement

- Launched the Sustainable Bellevue Partnership
- July 13 Sustainable Bellevue Online Community Townhall

Funding

- \$129k grant awarded from WA
 Department of Commerce for energy efficiency for city facilities
- \$35,000 donation from Amazon for tree planting

2020 Performance Report

Updated the ESI
 Performance
 Dashboard with
 2020 environmental
 performance results



Q2 Accomplishments







Trees

- Completed design of tree giveaway program
- Launched the Tree
 Giveaway application
- Identifying community partners for tree planting

Energy

- Program Design for Clean Buildings Act Technical Support
- RFQ for technical support consultant

Municipal Operations

 City hall garage lighting upgrades and building tune-ups



What's Next

- Clean Buildings Act Technical Support project launch
- Tree Giveaway
- Home Energy Retrofit program design
- Green Fleet Strategy
- Department of Commerce Energy Efficiency grant acceptance





Information

Tonight's Study Session will provide Council with a progress update of the 2020 environmental key performance indicators, along with an update on progress implementing the Sustainable Bellevue Environmental Stewardship Plan.

